

## Considerations on Interest Rate Exogeneity

### **Robert Pollin**

August 2008

## WORKINGPAPER SERIES

**INSTITU** ONOM

Gordon Hall 418 North Pleasant Street Amherst, MA 01002

Phone: 413.545.6355 Fax: 413.577.0261 peri@econs.umass.edu www.peri.umass.edu



#### **CONSIDERATIONS ON INTEREST RATE EXOGENEITY**

Robert Pollin Department of Economics and Political Economy Research Institute (PERI) University of Massachusetts-Amherst pollin@econs.umass.edu

Draft: August, 2008

**Abstract:** The idea of an exogenous money supply—controlled entirely through central bank interventions—was a fundamental tenet of monetarism and New Classical economics. Post Keynesians have developed an extensive literature arguing that the money supply is in fact endogenous—that market forces combine with central banks in establishing the money supply. But Post Keynesians disagree on a related question: to what extent are interest rates set exogenously by central banks? To address this issue, this paper presents evidence regarding the movement of market interest rates in U.S. financial markets relative to the Federal Reserve-controlled Federal Funds rate. Concluding that market interest rates are primarily set through market forces—i.e. are largely endogenous—the paper then discusses the primary source of interest rate endogeneity. This is the instability of deregulated financial markets, which leads market participants to make wide swings in their risk assessments over time. It follows that effective regulatory policies to stabilize markets and control interest rates directly will increase the degree of interest rate exogeneity. The paper concludes with proposals for establishing greater control over market interest rates.

JEL Codes: E40, E43, E50, G28

I am grateful to Jerry Epstein and Louis-Phillipe Rochon for useful comments on this paper. Over a period of 20 years, I have also benefited from illuminating and spirited discussions with both of them and others on the broader set of issues addressed here.

#### 1. Money Supply and Interest Rates: Endogenous or Exogenous?

The idea of an exogenous money supply was a fundamental tenet of monetarism and New Classical economics. The quantity theory of money, MV = PY, frames the approach clearly. The theory assumes, at least in the short run, that the velocity of money (V) and real output (Y) will be constant, either in levels or growth rates. It then assumes that causation runs from the left to the right-hand side of the equation, meaning that variations in money growth (M) determine fluctuations in the price level (P)—i.e. the rate of inflation or deflation. Once the M  $\rightarrow$ P relationship is established, it then follows that fluctuations in the money supply also determine changes in nominal income, PY. The quantity theory finally assumes that the Central Bank, on its own, has the capacity to determine M, through discount-window lending and dynamic open market operations.

Combining these elements, the conclusion emerges that the Central Bank exogenously controls the growth rate of the money supply, and through this capacity, will also then determine an economy's inflation rate and business cycle fluctuations. That is, within the quantity theory approach, broad changes in macroeconomic activity always emanate from the Central Bank's management of the money supply. Macroeconomic fluctuations may appear to emerge from endogenous market forces, such as the animal spirits of investors and their perceived credit needs, the capacity of financial institutions to innovate, the migration of financial markets from states of relative robustness to relative fragility, or the bargaining environment in labor markets. But quantity theorists argued that such appearances are misleading.

Milton Friedman, in particular, used the quantity theory framework to reach powerful, if erroneous, conclusions about absolutely central questions in real world economics. Among other things, Friedman explained the 1930s Depression as having resulted from irresponsible Federal Reserve management that led to a massive contraction of the U.S. money supply. Friedman also argued that inflation was "always and everywhere" due to central banks allowing the money supply to expand faster than the potential growth rate of real output.<sup>1</sup> This was the analytic framework that led to the revival and ascendancy of monetarism and allied traditions, including the neoliberal approach to economic policy that, beginning in the 1970s and continuing to the present, has become dominant throughout the world.<sup>2</sup>

To advance a revived Keynesian theoretical approach, as well as a policy framework focused on promoting economic growth with full employment, it was necessary to develop a thoroughgoing critique of the notion of exogenous money embedded in the quantity theory. This is the historical context in which the early work

<sup>&</sup>lt;sup>1</sup> Friedman (1968) is a good overview essay of his approach to monetary theory.

<sup>&</sup>lt;sup>2</sup> Two valuable histories of neoliberalism are Harvey (2005) and Glyn (2006)

on endogenous money theory of Kaldor, Minsky, Weintraub, Davidson, Rousseaus and Moore emerged.<sup>3</sup>

When I began to focus on this issue in the mid 1980s, the efforts of these and other authors were already reasonably far advanced. They were all making important contributions in undermining the main propositions of the quantity theory and monetarism. But it was also clear that while these authors were united in their opposition to monetarism, they were not united in advancing a positive theory of money, credit and financial markets. Indeed, as I emphasized in my 1991 paper, their approaches were quite distinct. To my knowledge, Rousseas (1986) was the only one of this early set of authors to have explicitly noted and offered some extended observations on this fact.

By now, of course, there is a large literature that has pursued the relative strengths and weaknesses of the "structuralist" and "horizontalist" approaches to endogenous money theory.<sup>4</sup> I am quite pleased to have played some role in sparking new thinking and research work on these questions (Pollin 1991, 1996). At the same time, in reading through this more recent literature, it is not clear that there has been much progress toward reconciling the two approaches.

What I had said in that earlier work, and still believe today, is that the central tenets of an effective theory of money and finance are as follows: 1) The distinctions between money and non-money assets should be seen as matters of degree, and subject to change, as financial markets and practices evolve; 2) Innovation is a persistent feature of financial market practices, and the effects of this on market outcomes increase as the degree of market regulation declines; 3) Normal unregulated financial market practices inherently generate states of systemic instability, as financial market participants, operating to maximize profits under conditions of uncertainty, systematically assume riskier financial positions as cyclical expansions proceed; and 4) The conventionally measured velocity of money—expressed, for example as GDP/M1—cannot be assumed to be constant, but, rather, as a first approximation, should be assumed to be variable to a significant degree.

Moreover, these four concepts are closely interrelated. Innovation in financial markets are primarily driven by efforts to enhance both the liquidity and store of value functions of any given financial asset, such as a Certificate of Deposit, a credit derivative, or a securitized mortgage. Basically, this means lowering the costs of converting relatively high-yielding illiquid assets into liquid assets. Such efforts at innovation lead to greater risk-taking, and thus, as Minsky (e.g. 1986) argued, an inherent tendency toward an increasingly fragile financial structure. Innovations in the use of financial

<sup>&</sup>lt;sup>3</sup> Some representative references are Kaldor (1958, 1970, 1982), Minsky (1957, 1991), Weintraub (1978), Davidson (1972), Weintraub and Davidson (1973), Rousseas (1960, 1986), and Moore (1988).

<sup>&</sup>lt;sup>4</sup> The collection of papers in Deleplace and Nell (1996) provides the most extensive survey of a second generation of thinking on this question, as well as on the relationship between Post Keynesian and Circuitists approaches to monetary theory.

assets will also lead to market participants economizing on more traditional liquid assets. This promotes a rise in conventionally measured velocity (e.g. GDP/M1).

In my view, this is a highly flexible and fruitful framework in which to analyze the degree to which a Central Bank can influence the net flows of any given set of liquid assets that are bundled together to define "the money supply," regardless of whether we are referring to a narrow measure of the money supply (e.g. M1) or broader measures (e.g. M2, M3, etc.) It is also an effective framework in which to assess the extent to which a Central Bank can influence the setting of interest rates—and here I am referring to the full range of rates on financial markets, not simply the Federal Funds rate or the Discount rate. Finally, it is most effective framework for considering policy measures to promote economic growth, widely-shared access to affordable credit, and financial market stability.

The horizontalist approach is focused around a more narrow set of analytic questions and policy concerns. Leaving aside for now discussions about inflation theory, Rochon and Vernengo (2001, p. 3) summarize the horizontalist approach as focusing around two key assertions: 1) "the rate of interest is exogenous; the monetary authorities set it"; and 2) "The money supply—if such an expression is ever appropriate—is fully endogenous. This severs the relationship between the rate of interest and the growth of money." These are of course strong assertions, and need to be backed up through research. To give proponents of horizonalism their fair due, they have explored these positions at considerable length.

There are elements of these two assertions that are compatible with my own conception what constitutes an effective approach to understanding money, credit, and financial markets. There are other elements which are incompatible. I do not intend to work through detailed, point-by-point, explications as to which pieces fit together and which pieces don't. As it is, Rochon and Vernengo have said that the debate between structuralists and horizontalists had reached a point of "sterility" which "took a heavy toll on participants (2001, p. 1)." Wray echoed the same sentiment in commenting that he'd "rather watch paint dry than sit through yet another attempt to explicate and synthesize horizonalism and structuralism," (2006, p. 271).

What I think might be more fruitful is to break down the whole set of issues into component parts, with the hope of sharpening the discussion around some of these more focused questions. In this spirit, in this paper, I want to consider two specific interrelated questions that flow out of these broader debates as I read them.

The first question I wish to address is, "to what extent are interest rates exogenous?" I emphasize the plural term here—interest *rates*. The specific matter I wish to explore is this. Considering the U.S. economy as our empirical case study, let us allow for the current discussion that the Federal Funds rate can be set exogeously by the Federal Reserve. In fact, I do not think this is strictly true, even as a first approximation. For one thing, the Fed operates with a reaction function that reflects the activities of the

market. In addition, as the 2007-08 market crisis has emphatically demonstrated yet again, the Federal Reserve is required to serve as a lender-of-last-resort during financial crises. In such situations, the Fed's role is to shovel low-interest short-term credit to a distressed market. The latitude of the Fed to set the Federal Funds rate is thereby constrained by the regularity and extent of market distress.<sup>5</sup>

Nevertheless, to keep the discussion here focused, we will operate under the assumption that the Fed exogenously sets the Federal Funds rate. But even given this assumption, does it also imply that the Fed exogenously controls the full compliment of markets rates as well? In particular, can the Fed exogenously set the long-term rates that are most important for influencing investment and household mortgage borrowing? I pose this as a straightforward question own its own terms, without attempting to sift through the details of what one or another author—horizontalist, structuralist or otherwise—may have previously written on the matter.

To address this question, I present some simple empirical evidence regarding the movement of five market rates relative to the Federal Funds rate—two short term rates, the 6-Month Treasury Bond rate, and the bank prime rate; and three long-term rates, the 10-year Treasury Bond rate, the 30-year mortgage rate, and the Baa corporate bond rate. As we will see in considering this evidence, I think it is difficult to sustain an argument that the Federal Reserve can exogenously determine most of these market rates, the prime rate being the one exception.

Does such evidence contradict the horizontalist perspective? Again, I don't think there is much to gain from trying to interject such empirical findings as a reference point in debating horizontalist perspectives. This is because, in my view, horizontalists seriously waffle on this central matter of concern. For example, though, as quoted above, Rochon and Vernengo (2001) assert strongly in the main text of their introductory paper that "the rate of interest is exogenous; the monetary authorities set it," in the footnote accompanying this assertion they write, "If the rate of interest is exogenous, we are avoiding discussion of the determination of the spectrum of interest rates," (2001, p. 7). Moore (2001), also relegating this issue to a footnote, offers only methodological generalities in his recent discussion on this question. He writes that "the statement that one can never empirically "prove" that a variable is completely exogenous is the same as that one can never empirically prove that a series is perfectly random. One can only attempt to refute the existence of particular regularities or patterns, that is, to test if the series is nonrandom. One can never prove that a series is patternless, but merely disprove that existence of a particular pattern," (2001, p. 29).<sup>6</sup>

Wray's 2006 paper, "When Are Interest Rates Exogenous," explicitly takes up the question of primary interest here. He also concludes that overnight rates are

<sup>&</sup>lt;sup>5</sup> The idea that the Fed's first responsibility is as lender-of-last resort, and that this responsibility limited its ability to set interest rates, was argued forcefully by Minsky (1957).

<sup>&</sup>lt;sup>6</sup> Moore's equivocation here is similar to that in *Horizonalists and Verticalists*, which I pointed out in my 2001 paper.

exogenously administered. But in my view, Wray is also unclear as to what this means for the determination of other rates. To what extent are they also administered? If other rates are not administered, how significant for the conduct of monetary and financial market policy is the fact that overnight rates are administered? Wray does takes pain to emphasize that the idea of administered overnight rates does not preclude "a role for Keynes's version of liquidity preference as a theory of asset prices, with liquidity preference as one of the components that goes into determining interest rates that are not administered by central bank policy." Wray also concludes that "none of this is inconsistent with Minsky's financial instability hypothesis according to which expansions and evolution in financial practices tend to stretch liquidity and create a fragile financial structure more vulnerable to financial crises," (p. 289). But the extent, significance, and idea itself of exogenously determined interest rates remains ambiguous.

None of these authors, or others in this stream of thought of whom I am aware, consider any empirical evidence in advancing their positions. Perhaps my simple empirical exercises here can help sharpen the discussion.

The second question I wish to consider concerns the policy implications that flow from the idea that the Federal Reserve's control over market rates is limited—that most market rates are determined with a high degree of endogeneity as an outcome of financial market operations. Some horizontalists seem to hold the position that allowing for the possibility of some significant degree of market interest rate endogeneity leads to a passive resignation before the powers of financial markets. Lavoie, for example, says that I have clung to a "media view" that markets exert influence over the Federal Funds rate (2005, p. 705).

This, of course, is not how I would characterize my own position, as expressed in previous work. Rather, my view is that if the Federal Reserve now operates with limited power to exogenously set interest rates via their control over the Federal Funds rate, the aim should therefore be to incorporate additional policy tools that can increase interest rate exogeneity.<sup>7</sup> The first consideration here needs to be financial market regulations, serving as a compliment to Central Bank interest rate policy. By definition, financial deregulation enhances the autonomy of market forces and thereby weakens the Federal Reserve's power to exogenously set interest rates independent of market forces. Related to this is the issue of financial market instability. If markets are more unstable, then it is very likely that the risk premium built into market interest rates will increase. In short, to the extent that one believes central bank policy should operate as an effective exogenous force in financial markets, then we should take pains to assemble a set of policies that would enable a significant degree of interest rate exogeneity to become a reality. In this section of the paper, I briefly consider three types of policy interventions—securities transaction taxes, asset-based reserve requirements, and direct interest rate subsidies.

<sup>&</sup>lt;sup>7</sup> My 1991 and 1996 papers on endogenous money offered brief policy discussions that followed from the analytic arguments I advanced. Some of my earlier work exploring these policy implications in more depth include Pollin 1993 and 1995.

#### 2. Relative Moments of the Federal Funds and Market Rates

#### Federal Reserve Policy Interventions, 2000 – 04

We begin with a simple visual inspection of a crucial recent period in the conduct of U.S. monetary policy. This is the period when Alan Greenspan undertook an aggressive effort to fight an impending recession at the end of 2000, relying on large cuts in the Federal Funds rate as his primary policy tool.

As of June 2000, Greenspan pushed the Federal Funds rate up to 6.5 percent, its highest level since January 1991. However, Greenspan had clearly then misread the depth of instability in financial markets, the stock market in particular. As of December 2000, he began a long series of sharp cuts in the Federal Funds rate. We can see this in Figure 1, which plots the movements of the Federal Funds rate, along with those for 6-month T-bills, 10-year T-Bonds, 30-year mortgages, and Baa corporate bonds from January 2000 to June 2004.

#### FIGURE 1 BELONGS HERE

The first Federal Funds cut from the 2000 peak came at the end of December. The average monthly figure for the Federal Funds rate fell in January 2001 from 6.4 to 6.0 percent. This was the first of a series of eleven cuts in the Federal Funds rate over the next year, through which the rate fell to a 40-year low of 1.73 by January 2002. Greenspaan maintained the Federal Funds rate between 1.73-1.75 until November, at which put he cut the rate again, this time to 1.25 percent. In July 2003, Greenspan cut the Federal Funds rate to 1.00 percent, where it remained for a year. For the two-year period 2003-04, the Federal Fund rate was held at its lowest average recorded figure.

However, despite these highly aggressive moves by Greenspan, we see in Figure 1 that the impact was not consistent, and certainly not consistently strong, on market rates. The T-bill rate did track the downward movement of the Federal Funds rate stepby-step. But the 10-year T-bond rate fell much more modestly. In June, 2000, the T-Bond rate was at 6.00, lower than the Federal Funds rate at that point. By January 2002, the T-bond rate had fallen by less than one percentage point, to 5.04 percent. By June 2004, it was at 4.73 percent, 3.7 percentage points above the Federal Funds rate, the widest spread between these rates since July 1958.

The Baa and mortgage rates did also fall during the period of the Federal Funds rate cuts, but again, much more modestly. The mortgage rate was at 8.29 in June 2000, and was at 6.29 as of June 2004. The Baa rate was a 8.48 in June 2000 and at 6.78 in June 2004. In both of these cases as well, the spreads between the market rates and the Federal Funds rate were at peak or near peak levels.

Explaining why these virtually unprecedented spreads opened up between the Federal Funds rate and the longer-term market rates is beyond the scope of this discussion. Suffice it to say that, in observing this experience, it would be difficult to construe an argument that market rates were being set exogenously, as a fixed mark-up over the Federal Funds rate.<sup>8</sup>

#### **Fluctuations in Interest-Rate Spreads**

We now consider another set of simple observations—the movement of interest rate spreads over a longer time period. In Table 1 and Figure 2, I present data on spreads of five rates—T-bills, prime, T-Bonds, mortgages, and Baa bonds—relative to the Federal Funds rate over the five most recent full business cycles. The data begin in November 1973, a cyclical peak month, according to the NBER Business Cycle Dating Committee. It proceeds until February 2008, which, as of this writing, is likely to be established as the peak, or near the peak, of the full cycle which began with the April 2001 downturn. Table 1 presents the figures in terms of means and standards deviations over the full five business cycles, while Figure 2 plots the full month-to-month time series for each of the interest rate spreads.

We begin with the summary statistics in Table 1. Considering first the two government paper rates—T-bills and T-bonds—the standard deviation of the spreads are larger than the means. This means that, within these five most recent business cycles at least, we clearly cannot know on a month-to-month basis what these interest-rate spreads are likely to be based on knowing the mean mark-up over the full period. Thus, with Treasury bonds, the mean spread is 0.98 percentage points. But the standard deviation is 1.84 percentage points. This is in a market where single digit differences in basis points—not full percentage points—affect the behavior of decisions of market participants. With the 30-year mortgage and Baa bond rates, the means, at 2.69 and 3.03 percent respectively, are only about 0.6 percentage points larger than the standard deviations. Thus again, in any given month, it would be reasonable to anticipate that the actual spread could be 2 or more percentage points off from the full-period mean values. The prime rate spread is the only case in which standard deviation is less than half the value of the mean spread of 2.33 percent.

#### TABLE 1 BELONGS HERE

Based on these descriptive figures, we clearly cannot establish with confidence, month-by-month, that we can know what the spread over the Federal Funds rate is likely to be.

<sup>&</sup>lt;sup>8</sup> Writing in April 2008, amid a financial crisis and Federal Reserve efforts to counter the crisis and stave off recession, the same patterns are recurring. Thus, Paul Krugman wrote the following in his *New York Times* column of 3/10/08: "One consequence of the crisis is that while the Fed has been cutting the interest rate it controls—the so-called Fed funds rate—the rates that matter most directly to the economy, including rates on mortgages and corporate bonds, have been rising. And that's sure to worsen the economic downturn."

This same general conclusion emerges through the visual inspection of the data plots for the full five cycles in Figure 2. One significant point that emerges from these plots that isn't clear from the summary statistics in Table 1 is with respect to the prime rate spread. With the prime rate spread, we do begin to see something close to a fixed spread over the Federal Funds rate beginning in the mid-1990s. Thus, from 1973.11 to 1994.12, the mean spread of prime over the Federal Funds rate was 1.90 percentage points, with a standard deviation of 1.29 percentage points. From 1995.01 to 2008.02, the mean spread was 3.01 percentage points while the standard deviation was down to 0.20 percentage points.

#### FIGURE 2 BELONGS HERE

Here again, it is beyond the focus of this paper to explain the shift commercial banks' operating procedures to have established their prime lending rate as a fixed mark up over the Federal Funds rate. For our purposes, the more important observation from these data is the contrast between the pattern with the prime relative to the spreads we see with the other market rates. With the prime since the mid-1990s, we see clearly how a fixed mark-up should proceed over time. The fact that none of the other market rates proceed at anything approximating the pattern with prime underscores with these other cases the evident and persistent volatility of the spreads over the Federal Funds rate.

#### **Granger-Causal Relationships between the Federal Funds and Market Rates**

The third set of evidence I wish to introduce is a series of Granger causality tests, estimating the sequence of changes between the Federal Funds rate and the various market rates we have been examining.

I conducted a similar series of Granger tests in both my 1991 and 1996 papers. The basic question I addressed in both of these previous papers was this: can we observe that movements up or down in the Federal Funds rate consistently occur, as a sequence, prior to movements in the same direction of various market rates? The notion that market interest rates are determined exogenously by movements in the Federal Funds rate would certainly seem consistent with such a time sequencing—i.e. that the Federal Reserve acts to change the Federal Funds rate, and that this change in the Fed's monetary policy stance leads to subsequent, and broadly equivalent, changes in market rates.

In this paper, the Granger tests are modeled slightly differently than in my previous two papers, reflecting the small technical adjustments in the way the method has been specified more recently in the literature. In this case, the model is specified as follows:

$$y_{t} = \alpha_{0} + \alpha_{1}y_{t-1} + \dots + \alpha_{i}y_{t-i} + \beta_{1}x_{t-1} + \dots + \beta_{i}x_{t-i} + \varepsilon_{t} \quad (1)$$
$$x_{t} = \alpha_{0} + \alpha_{1}x_{t-1} + \dots + \alpha_{i}x_{t-i} + \beta_{1}y_{t-1} + \dots + \beta_{i}y_{t-i} + u_{t} \quad (2)$$

where the y variable is the series of market rates, inserted one at a time, along with the Federal Funds, rate as the x variable. In equation 1 of this specification, we are estimating by how much the changes in the current value of a market rate can be explained by its own past values, then to see whether adding the lagged values of the Federal Funds rate can improve the explanation in the movement in the market rate. The market rate is said to be Granger-caused by the Federal Funds rate if the Federal Funds rate helps in the prediction of the current values of the market rate. In equation 2, we test for reverse causality—the extent to which lagged changes in the various market rates helps in the prediction of the current value of the Federal Funds rate.

In my 1991 paper, I reviewed considerations as to why Granger-causality models might not offer a legitimate test of the interrelationships between the Federal Funds rate and the market rates. I argued then, and clearly continue to hold, that the Granger tests are informative in evaluating the extent to which the Federal Reserve exogenously determines market rates. It may be useful to cite one passage from the previous paper here:

Many legitimate objections have been raised about Granger-Sims tests. The single most important is that in economics a decision to pursue an action often involves preliminary steps and time lags before the action is carried out. If we consider the investment process, for example, financing must be secured before the actual investment spending occurs. Thus, a sequentially prior growth in the money supply resulting from the securing of financing would appear, by the Granger-Sims criteria, to "cause" the investment growth, even though causality actually runs in the opposite direction. However, in the case of relative interest rate changes, once a decision to change a rate is made, no significant preliminary steps or time lags are involved before the rate will actually change. Thus, unlike the finance/investment relationship, no interest rates much changes before others simply because a relationship of sequential priority requires a fixed lag structure.

....It is true that some market rates will change in anticipation of Federal Reserve action. But this situation is not equivalent to the investment/finance relationship. For one thing, the fact that the market rates rise first is the result of a substantive decision—the decision to attempt to anticpate the Fed—by market participants. There is no imperative here for market actors to speculate on Federal Reserve policy decisions. In addition, the Federal Reserve is not obligated to raise its rates once the market rates rise in anticipation of Fed increases. If Fedcontrolled rate changes do nevertheless lag the market to a statistically significant extent, this would suggest that there is a substantive basis for the market's sequentially prior action (pp. 372 - 73).

For the current set of tests, I am examining the Granger-causal relationships for the five market rates whose movements I have reported in the previous section—i.e. two short-term rates, the prime bank lending rate and the 6-month Treasury Bill rate; and three longer-term rates, the 10-year Treasury Bond rate, the 30-year mortgage rate, and the Baa corporate bond rate. I used 12-period lags, i.e. one full year of lagged values of both the Federal Funds rate and the various market rates. The variables are in firstdifference form. As first differences, all variables are stationary.

The results of these tests are reported in Table 2. The figures in the table are F-statistics. I also show the p-value ranges associated with each of the F-statistics. The results in the table are reported for three separate time periods: the full period 1973.11 - 2008.02; 2; the initial full business cycle, 1973.11 - 1981.06; and the most recent full business cycle, 2001.03 - 2008.02. In addition to considering the results for the full five cycles, focusing on the earliest and most recent cycles enables us to consider in a straightforward way the extent to which the Granger-causal relationships may changed over time.

#### TABLE 2 BELONGS HERE

Considering first the results from the full five business cycles, the most consistent finding is that there is mutual causality running between the Federal Funds rate and the five market rates. This is true both for the short- and long-term rates.

The prime bank lending rate is the one case where the degree of causation, as measured by the magnitude of the F-statistic, runs overwhelmingly from the Federal Funds rate to the prime rate. This result is consistent with the data plot we saw in Figure 2, where, from the mid-1990s onward, the prime rate was set as a virtually fixed mark up over the Federal Funds rate.

However, with the other four market rates, the F-statistics are of roughly the same magnitude, if not larger, when market rates are tested for Granger-causing the Federal Funds rate. In short, for the other four rates, there is no evidence suggesting a clear one-way line of causation running from the Federal Funds rate to the market. This conclusion is indeed underscored by the results that we see with the prime rate. With the prime rate alone, the dominant influence running from the Fed to the market emerges clearly from the Granger test results.

For the most part, these relationships for the full five business cycles also hold up during the earliest cycle, 1973.11 - 1981.06. It is only when we move to the most recent cycle, 2001.03 - 2008.02, that we find a departure from the patterns of the full five cycles. In considering the long-term market rates during this most recent cycle, there is no statistically significant Granger causation running from the Federal Funds rate to the market, and virtually none running from the market to the Federal Funds rate. These formal test findings are consistent with the data we have already seen over the period

2000.6 - 2004.6, when Greenspan pushed the Federal Funds rate from 6.54 to 1.0, then held it at this low level. As we saw then, the responsiveness of the long-term rates Greenspan's aggressive rate-cutting was weak.

These findings are somewhat different, though broadly consistent, with those reported in my previous two papers. Those two papers considered data from different time periods. In the 1991 paper, the sample was for 1968.06 - 1988.05. In the 1996 paper, I examined 1957.09 to 1990.04, and also divided the full sample into two subperiods, 1957.09 - 1969.09 and 1969.10 - 1990.04. The main difference in the results of these earlier exercises relative to the current findings concerned the long-run rates. With those previous results, the evidence showed significant one-way causation running from the market to the Fed. This contrasts with our current results showing significant two-way causation over the full five cycles, but with this significant mutual influence apparently diminishing substantially, to the point of insignificance, in the most recent cycle.

Overall, in considering this most recent set of Granger-causality results along with those from my previous two papers, we can point to some robust findings. The most important is that the movements of the Federal Funds rate clearly do not Granger-cause movements in long-term market rates. In some periods, there does seem to be a significant level of two-way causation, but this is a less robust finding. Moreover, with the most recent cycle, we see evidence that whatever degree of causation that had existed in previous periods has broken down in the most recent cycle, to the point of insignificance.

In my previous two papers, I address at length alternative interpretations of this robust pattern of Granger-causality tests. In particular, I consider the view of some critics, as expressed by Moore, that these Granger results are actually supportive of an exogenous interest-rate view, since, as Moore put it, "long-term rates are based on market participants' estimates of future short-term rates," (1988, p. 286). There is no need here to rehash my lengthy responses on this issue. But just to summarize briefly two key points:

1. No proponent of exogenous interest-rate theory has shown that long-term rates are set solely, or even predominantly, on the basis of market participants' anticipations of short-term rates. There is no doubt that expectations of Fed policy changes does influence the setting of long-term rates. But the available evidence also supports the view that other factors, including, in various combinations, liquidity preference, habitat preferences, and expectations about inflation, exchange rates, and market stability, also influence the movements of long-term relative to short-term rates. I return to this point below.

2. Even if we were to assume that market participants set long-term rates solely in anticipation of movements of short-term rates, there is still no reason to assume that participants in the long-term market operate with full, unfailing knowledge as to when, and by how much, short-term rates will move. To make this assumption is to abandon an analytic framework grounded in the principles of Keynesian uncertainty, and to enter a framework grounded in the principles of perfect foresight.

#### **Inflation and Default Risk**

We now consider some standard measures of changes in inflation- and defaultrisk over time, i.e. as these are reflected in the movements of interest rate spreads.

*Inflation risk.* To measure inflation risk, we observe in Figure 3 the spread between the two government debt instruments we have been examining up to now, the 6-month Treasury Bill rate and the 10-year Treasury Bond rate. As U.S. government-issued debt instruments, they both carry no default risk. Thus, the movement in the spread between them will largely reflect the market's changed perceptions of inflation risk—with the long-term rate rising in relative terms to the extent that market participants believe accelerating inflation will erode over time the real value of the nominally-fixed returns derived from bonds.

#### FIGURE 3 BELONGS HERE

The central point that emerges from Figure 3 is that perceptions of inflation risk are highly volatile over the full period, with the minimum spread at -2.28 percentage points in 1980.03 and the maximum spread at 3.64 percentage points in 1992.05—i.e. a difference between the minimum and maximum of nearly six full percentage points. The mean value for this inflation risk spread over the full period is 1.49 percentage points, and the standard deviation is nearly as large, at 1.22 percentage points.

Figure 3 is partitioned by vertical lines drawn at cyclical peak months over the full period. In dividing up the full period this way, it also becomes clear that inflation risk fluctuates broadly with the overall business cycle. During each business cycle expansion, the T-Bond rate rises relative to the T-Bill rate, indicating a rise in the market's perception of inflation risk as the cycle proceeds into its expansion and up to its mid-point. Moving past the cycle mid-point, perceptions of inflation risk start to decline and are generally low by the time the expansion is reaching its end-point.

While this is a broadly applicable pattern, we also see that the details vary from one cycle to the next. What is more generally evident from Figure 3 is that there is no roughly fixed level of inflation risk perceptions in financial markets, either over the course of individual business cycles or in moving over the longer term from one cycle to the next.

*Default risk.* To examine default risk, I plotted two sets of interest rate spreads the spreads between the 10-year Treasury Bond rate and, respectively, the Baa corporate bond rate and the 30-year mortgage rate. These are both shown in Figure 4. With both spread measures, we are, of course, comparing the relative movements of a long-term

government bond that is free of default risk with two debt instruments that are subject to default risk.

#### FIGURE 4 BELONGS HERE

The first thing that is clear in observing these two data plots is how differently they behave. They proceed in broadly similar patterns through the mid-1980s. But thereafter the Baa spread becomes much more volatile. The Baa spread also follows distinct patterns through the two most recent cycles, rising to a peak of 3.79 percentage points in 2002.10, before falling sharply again in that cycle to 1.56 in 2007.02, then rising again by the end of the period, in 2008.02 to 3.08 percentage points.

The relatively mild fluctuations in the 30-year mortgage rate spread bear little relationship to the much more dramatic events that have occurred in the overall mortgage market over this period. These events include the collapse and bailout of the Savings & Loan industry in the late 1980s and early 1990s; and the housing market bubble and crash during the most recent full cycle. The crash of the housing bubble also lead to the subprime mortgage market crisis that is ongoing as of this writing. Indeed, the likelihood is high that the current crisis will spread beyond the subprime mortgage market later in 2008. These events clearly were not incorporated into the default risk perceptions of those participating in at least the 30-year mortgage market.

To draw out some general points from Figures 3 and 4, I should emphasize again that our aim here is not to advance a theory of either inflation or default risk, or even to attempt a full specification of how to measure these phenomena. Rather the main points one can take from these simple descriptive observations relatively modest and straightforward: 1) spreads vary significantly over time, and that perceptions of risk are reflected in the ways these spreads fluctuate; 2) the spreads vary both within and between business cycles; and 3) spreads vary between financial market segments, such as the Baa corporate bond and mortgage markets.

To incorporate these observations within the overall issue at hand in this paper, it will be useful to pose this question: when the Federal Reserve adjusts the Federal Funds rate, can we reasonably predict what will happen at the same time with inflation risk and default risk? We have seen that inflation risk and default risk vary significantly over time and between market segments. As such, the link between Federal Reserve interventions to move the Federal Funds rate will not lead to predictable results with respect to longer-term market rates.

#### 3. Systemic Instability and Interest Rate Exogeneity

As I emphasized in my 1991 and 1996 papers, a fully developed theory of money supply endogeneity needs to be embedded with a broader theory of systemic financial instability. This broader framework, in turn, will provide the foundation for establishing effective policy interventions to promote financial market stability and widely-shared

access to affordable credit. This is also how the degree of interest rate exogeneity can be increased. Control over the Federal Funds rate, and equivalent short-term rates in other economies, are not capable on their own of serving this broader purpose.

The basic reasons why this is so flow readily from the Keynes/Minsky theory of systemic instability. The approach emphasized by Keynes and Minsky builds from a fundamental fact about the nature of capitalist economies: that the investment processthe basic activity which is a proximate determinate of an economy's level of income, employment and productivity growth-is unstable because it operates on the basis of uncertainty. As Keynes (1936) famously put it, "we simply do not know" how profitable a prospective investment project will be. A primary purpose of financial markets is to ameliorate problems due to uncertainty through increasing the liquidity of investments. When financial instruments are freely traded in relatively thick markets, illiquid investments in plant and equipment can be transformed into claims that are convertible into cash or other liquid assets as quickly as the institutional and technological structures permit. However, enhancing the liquidity of assets also tends to create serious problems for the stability of capitalist economies. An initial analysis of these sources of instability was presented forcefully in Keynes's General Theory. But this critical literature has of course developed widely since Keynes, including here Minksy's seminal contributions, along with many others in the Post Keynesian tradition.<sup>9</sup>

There have been important insights developed from more mainstream perspectives, including those coming from behavioral economics. One important contribution has been that of Schiller (e.g. 2000), who emphasizes the role of investor psychology, independent of individual firm fundamentals, as a major determinant of stock market prices. Related to Schiller's critique are arguments about the centrality of asymmetric information in financial markets, and specifically the influence exerted by illinformed "noise traders." For example, Shleifer's (2000) presentation of the "behavioral finance" perspective models financial markets as containing two kinds of traders, fundamental traders and noise traders. But noise traders are not competed out of the market by the fundamental traders in this perspective. This is because arbitrage is risky, costly, and therefore limited. For example, when stock prices are inflated relative to fundamentals, arbitraurs who choose to sell short face potential losses from prices moving still higher under the influence of noise traders-that is, their short-selling will not necessarily drive prices down to fundamentals. Thus, the actions of noise traders are not merely ephemeral to market activity, but rather exert a sustained influence on price formation.

But a deeper point about Keynesian uncertainly also emerges from this perspective, as has been developed by Crotty (e.g. 1994) and other Post Keynesians. If noise traders persistently and unpredictably move markets away from fundamentals, it no longer becomes logical for even well-informed traders and professionals to try to trade on

<sup>&</sup>lt;sup>9</sup> The literature here is voluminous. Two collections of papers that build from Minsky's contributions include Fazzari and Papadimimitrou (1992) and Dymski and Pollin (1994).

the basis of fundamental information. It rather follows that professional traders should proceed as Keynes argued, to trade by trying to outguess market sentiment, moving ahead of the herd by "anticipating what average opinion thinks average opinion to be," (1936, p. 156).<sup>10</sup>

#### **Systems of Financial Regulation**

Overall then, according to these critical perspectives, thick but unregulated financial markets operate with substantial degrees of inefficiently and irrationally. The general logic of this Keynesian perspective was the analytic foundation on which the post Depression and World War systems of financial regulations were constructed. These regulations included the Bretton Woods system of fixed exchange rates and related capital control measures, implemented at the level of domestic economies, to control international capital flows and speculative currency markets.<sup>11</sup> The Glass-Steagall system of domestic financial regulations was established in the United States. The main purpose of these regulations was to create barriers between various segments of the overall financial market, to limit the portfolio options for each market segment, and of course, most pertinent to our current focus, to regulate market interest rates.<sup>12</sup>

Even more extensive systems of domestic financial regulations operated in most European economies and Japan. Government regulations played a major role in determining both the cost of credit and the quantity of credit available for borrowers. In these "bank-based" systems, government regulators operated in close association with banks and nonfinancial businesses determining the cost of credit. The capital markets played a much more limited role in these economies in terms of mobilizing funds, allocating credit and influencing investment decisions.<sup>13</sup>

Focusing just on the role of central banks themselves, Epstein (2007) has recently shown that throughout the history of what are now the most developed economies in the world, central banks utilized a wide range of policy tools to influence financial market activities, including the setting of market interest rates.

Virtually all central banks, including the Bank of England (BOE) and U.S. Federal Reserve (the Fed) have used direct means to support economic sectors. And this has not simply been a matter of historical aberration, but rather, it has been an essential aspect of their structures and behavior for decades on end. In particular, a crucial role for both the BOE and the Fed has been to promote the financial sectors of their economies, and especially, to support the international role of their financial services industries. They have done this by using subsidized interest rates, legal

<sup>&</sup>lt;sup>10</sup> See Crotty (1994) for a contemporary perspective on this question.

<sup>&</sup>lt;sup>11</sup> Panic (1995) provides a useful brief overview of the initial design of the Bretton Woods system.

<sup>&</sup>lt;sup>12</sup> Essavs in Dymski, Epstein and Pollin (1993) describe the structure and evolution of the Glass Steagall system.

These financial structures are described in Zysman (1983), Pollin (1995), and Grabel (1997).

restrictions, directed credit and moral suasion to promote particular markets and institutions (2007, p. 97).

From this historical perspective, then, it is clear that Central Banks have been highly concerned with exogenously influencing interest rates and overall access to credit. They have not relied on any single policy instrument, such as the Federal Funds Rate, to achieve adequate levels of effectiveness in these interventions.

#### **The Demise of Financial Regulations**

These regulatory systems were strongly criticized virtually from the outset by free market proponents. But the emergence of a persistent inflationary environment was more important to the demise of financial regulations than any purely academic critique. Among other difficulties created by inflation were sustaining appropriate exchange rates, managing interest rate ceilings, and limiting asset acquisition options for separate segments of financial markets. But within a neoliberal analytic framework, these problems generated by inflation were seen as evidence in behalf of opening markets and minimizing regulations, not the basis for reforming the regulatory environment. This was the basis on which, from the 1970s onward, financial markets globally have been increasingly deregulated.<sup>14</sup>

Central bank practices also changed dramatically in accord with the movement toward financial market deregulation. Epstein's 2007 paper summarizes this trend in central bank practice as follows:

In the last two decades, there has been a global sea change in the theory and practice of central banking. The "best practice" now commonly prescribed by the international financial institutions such as the IMF, as well as by many prominent economist, is best characterized as the "neoliberal" approach to central banking. The main components of this recipe are: 1) central bank independence; 2) a focus on inflation fighting (including adopting formal "inflation targeting") and 3) the use of indirect methods of monetary policy (i.e. short-term interest rates as opposed t odirect methods such as credit ceilings)....These principles have farreaching implications...The pursuit of indirect tools of monetary policy means that the central bank should not use credit allocation techniques such as subsidized interest rates, credit ceilings and capital controls to affect either the quantity or the allocation of credit (Epstein 2007, pp. 95, references removed from quote).

#### **Dramatic Shifts in International Financial Flows**

<sup>&</sup>lt;sup>14</sup> See Schaberg (2000) for institutional and econometric discussions of the decline of financial regulatory systems.

Since the demise of Bretton Woods, the emergence of deregulated financial markets, and the refocusing of central bank policy, there has been an enormous increase in gross flows, i.e. the total amount of international lending as well as secondary market trading in stock, bond, foreign exchange, and derivative markets. I present some representative data on these trends in Table 3.

#### TABLE 3 BELONGS HERE

Panel 3A shows more detailed breakdown of foreign transaction between 1975 - 2002 in bonds and equities as a percentage of GDP for six OECD countries, including here both secondary trading as well as primary issues. In all six cases, the jump in cross border flows from 1980 has been spectacular--e.g. for the United States, the ratio of cross border transactions/GDP rose from 5.9 percent between 1975 - 79 to 256.7 percent in 2000 - 2002. The largest jump was that of Italy, where the ratio rises from 0.9 percent in 1975 - 79 to 801.6 percent in 2000 - 01.

In panel 3B we see broadly similar patterns with growth of foreign currency Since the collapse of Bretton Woods in 1973, the rise in currency trading and trading. the gross flows of financial assets across borders is unprecedented. As we see, the ratio of daily foreign exchange turnover relative to the reserves of all central banks rose spectacularly, from 6.9 percent of central bank reserves to 90.7 percent of reserves in 1998. In the aftermath of the 1997 – 98 Asian financial crisis, central banks have become much more committed to holding foreign exchange, and committing their own resources to achieve this. Thus, average foreign reserve holdings for all countries rose by 84 percent between 1998 – 2003. For developing countries, foreign exchange holdings virtually doubled between 1998 - 2003. This shift in central banks' foreign exchange policy is then reflected in the fall in the ratio of daily foreign exchange market turnover to central bank reserves, to 58.7 percent in 2001 and to 62.2 percent in 2004. In these most recent figures, we see one clear indicator of the rising costs that central banks must pay to protect themselves against the risks of financial crises engendered by speculation on foreign exchange markets.

#### **Effects of Financial Deregulation**

How have these financial patterns affected the setting of market interest rates and financial market activity more generally? We consider this in terms of both short- and long-run effects.

#### Short-term effects

The rise of short-term financial flows has made economies much more susceptible to financial crises. Among other factors, the very expansion of financial trading makes it more difficult for governments to control the inevitable periods of financial herd behavior. Once a financial crisis has broken out and government must try to neutralize a stampeding financial herd, their capacity to intervene effectively will be smaller when the size of the stampede is relatively large. The logic of this is clear in the case of contemporary foreign exchange markets. Precisely because daily trading on these markets rose from 6.8 percent of central banks' foreign currency reserves in 1977 to roughly 85 percent by the mid 1990s, central banks had far less capacity to serve as a market-maker to counteract speculative stampedes.<sup>15</sup> Subsequent to the Asian crisis, the central banks then had to nearly double their holdings of foreign exchange to protect themselves against stampedes—and this doubling of foreign exchange holdings established the central banks at still only at roughly the ratio of market turnover/reserves as prevailed in the mid-1980s. The 62.2 percent ratio is still 55 percentage points higher than the 6.9 percent ratio for 1977.

The idea of financial markets becoming increasingly vulnerable to crises is fully consistent with the data since the early 1980s. According to a study published by the IMF itself, nearly three-fours of the 182 members of the IMF, including a substantial number of developed countries, suffered one or more bouts of banking crises or "significant banking problems" during 1980-95 (Lindgren, Garcia and Saal 1996). Banking crises, defined in this IMF survey as "cases where there were runs or other substantial portfolio shifts, collapses of financial firms, or massive government intervention" afflicted 36 countries. "Significant banking problems" defined as "extensive unsoundness short of crisis," afflicted another 108. The 1997 – 98 Asian crisis and its repercussions have since raised these numbers significantly.

#### Long-term effects

Paralleling the explosive post 1970s growth of international capital flows has been the sharp rise of long-term real interest rates. The figures in Table 4 on U.S. longterm real rates give an indication of the world-wide pattern. As we see in the table, the 10-year Treasury Bond rate spiked at an average of 5.9 percent between 1980-84, after having ranged between 0.8 - 2.7 percent over the five year periods between 1955-79. The rate does fall in subsequent five-year periods after 1980-84, though by 1995-99, only to a still historically high 4.3 percent. In 2000 – 04, the most recent full five-year period, the rate then falls to 2.7 percent, which is at the level of 1960 - 64. But as we have seen, this was due to the Federal Reserve also pushing the Federal Funds Rate to its lowest levels in 50 years, in order to counteract the stock market crash and recession of those years.

Moreover, as we see with the next column of the table, the decline in the BAA Corporate Bond rate is far more modest over 2000 - 04 than occured with the Treasury Bond rate. Indeed, the differential between the BAA rate and the T-Bond rate in this 2000 - 04 period, at 2.7 percent, is wider than any previous five-year period since 1955. As we have discussed above, this indicates that the risk premium in holding bonds of

<sup>&</sup>lt;sup>15</sup> Felix (1998, 2001) considers this issue in some detail.

private corporations versus the U.S. government had reached its highest levels in these most recent years, even while the Federal Reserve was aggressively attempting to push real interest rates down.

#### TABLE 4 BELONGS HERE

The deregulation of financial markets has very likely played a major role in pushing real interest rates up and keeping them high, even to the extent of resisting Federal Reserve interventions to push them downward. One study under the auspices of the OECD (Orr, Edey, and Hviding 1995) has calculated that about half the rise of real long-term interest rates in the 1980s was due to financial deregulation. Felix (2001) proposes one causal link:

Prior to decontrol, when the monetary authorities lowered shortterm interest rates to stimulate the economy, the major holders of longterm bonds, notably insurance companies and private pension funds, anticipated, rightly or wrongly, inflationary consequences. However, since fiduciary restrictions blocked them from holding stocks, they could merely move funds from longer to shorter-maturity bonds. Capital decontrol gave them the opportunity to move funds instead between home and foreign bond markets in pursuit of higher yields. That pushed up long-term rates, and to a lesser degree, short-term rates as well, and undermined the effort to stimulate the economy by monetary easing. (Felix p. 40).

Other factors are also at play, including the trend rise in the demand for credit by households and businesses in the U.S,--i.e. rising credit demand—accompanied by the shift in monetary policy in favor of inflation-targeting, i.e. a tightening of credit supply. Note that these demand and supply considerations operated initially in a period of relatively large government deficits throughout the world, but persisted as the deficits were eliminated—suggesting that the government-deficit "crowding out" explanation for high real interest rates, at the least, must be placed in a broader analytic context. <sup>16</sup>

#### **Financial market regulation to Reduce Market Risk**

Three basic principles should guide the formulation of a new financial market regulatory regime. First, the regulatory environment should be consistent in the way that it affects all intermediaries and markets; in other words, following D'Arista and Schlesinger (1993), that policy engender an upward leveling of the regulatory environment. Such an approach minimizes opportunities for rent seeking through exploiting regulatory differences among market segments. A consistent regulatory structure is also easier to design, implement and enforce. The second principle is that, as

<sup>&</sup>lt;sup>16</sup> Pollin (1997) provides a framework for exploring these demand and supply shifts.

much as possible, regulations should work through altering market prices and incentives rather than establishing hard limits on market activity. The third principle is the promotion of financial market activities in which social rates of return exceed private rates. The U.S. Glass-Steagall system, for example, heavily supported the social goal of financing of individual-family housing, through limiting the assets of savings and loan institutions to mortgage loans.

This is not to say that determining social rates of return is always straightforward. But one clear choice would be to weight heavily the benefits accruing through financial stability itself. Thus, any new regulatory environment should seek to limit the immediate sources of instability—herd behavior, the contagion effects of market trends, and the spillover effects from financial market activity to the broader economy.

Two specific policy measures that are consistent with all three of these broad principles are *asset-based reserve requirements* and *security transaction excise taxes*. Asset-based reserve requirements would include Basel-type capital adequacy requirements, margin requirements on stock trading, and requirements limiting the composition of loans, such as had applied to savings and loans under the Glass Steagall system. When they operate properly, such measures enable regulators to establish differential carrying costs to financial institutions according to the quality of the assets in their portfolio. Thus, if financial market stability is the social outcome sought by such measures, then loans from regulated intermediaries that finance speculative trading would carry higher reserve or margin requirements. The same technique is capable of promoting other goals as well, as was the case under Glass-Steagall with individualfamily housing.

Securities transaction excise taxes, such as the so-called "Tobin tax" on foreign exchange markets, are an efficient way of raising the costs of short-term speculative trading in financial markets, as opposed to trading for the purpose of long-term asset holding. Following the principle that regulations should be consistent across market segments, the tax should be imposed not simply on foreign exchange markets, as with Tobin's initial proposal, but consistently across all markets.

The idea of the tax is that it allows the market to screen out speculative from more stable financial flows. This is because a small tax on a security transaction--for example a 0.5 percent tax on a equity trades--would create a negligible burden on asset owners who intend to hold their asset for the long-term. However, if asset owners purchase a new stock with the intention of selling it at a profit in the short-term, the 0.5 percent tax would be imposed on each trade, and would thus constitute a significant burden.

Proposals for these taxes have faced substantial criticism in recent years, in particular around the point that imposing them necessarily creates serious market

distortions and thereby new opportunities for rent-seeking. But in fact, such measures can be implemented in a workable fashion across financial market segments.<sup>17</sup>

#### Loan Guarantees and Interest-Rate Subsidies

A final, and most direct, approach to injecting exogeneity into market interest rates would be to have explicitly rates administered by government policy. This is, of course, by no means a far-fetched idea. Indeed, as I emphasized earlier and has been recently discussed in the Epstein paper cited above, interest rate ceilings and other forms of direct credit subsidies had been standard practice both in the U.S. and elsewhere before financial markets were deregulated and central banks shifted their operating procedures in favor of indirect policy interventions. Moreover, as noted above, bank-based financial systems operated with administered interest rates, establishing subsidized rates to channel credit to activities that were consistent with a government's industrial policy goals.

One way to introduce subsidized interest rates that flexibly incorporates lenderbased assessments of risk and evaluations of collateral would be for government policy to offer explicit loan guarantees, with the costs of credit to borrowers declining in proportion to the degree to which the loan guarantees removed risk from private sector lenders.<sup>18</sup>

Under such an arrangement, the guarantees could be targeted at market segments that reflect social priorities. For example, as I write now amid the mortgage market meltdown in the first half of 2008, one obvious priority would be to restore a stable market for affordable home mortgages, in particular for first-time home buyers. A loan guarantee system for this market segment could be constructed roughly in terms of the following considerations.

At its peak in 2006, total mortgage lending was at roughly \$1.1 trillon. Of this amount, roughly 15 percent, or \$170 billion, was for home purchases for first-time home buyers. Under the credit subsidy program, the U.S. government would therefore underwrite the fully \$170 billion in mortgages for first-time homebuyers. For purposes of illustration, let's allow that the government underwrites a total of \$200 billion in loans. We also assume that the level of guarantee is 50 percent of the principal on these loans. Deep into the market crisis at the end of 2007, the default rate on mortgage loans was

<sup>&</sup>lt;sup>17</sup> Pollin, Baker and Schaberg (2003) surveys the literature on securities transaction taxes and offers a design proposal that would allow the tax to operate neutrally across segments of the financial services industry. Feige (2005) offers interesting ideas on broadening transaction taxes to include all asset markets and relying on asset transaction taxes as a substitute for income taxes.

<sup>&</sup>lt;sup>18</sup> My co-authors and I have recently considered similar policy interventions in the context of the South African and Kenyan economies in Pollin et al. (2007, 2008) and Pollin (2008).

0.83 percent. For the purposes of our exercise, let's assume a default rate more than five times as large, of 5 percent.<sup>19</sup>

We therefore operate with three assumptions:

1. The government loan guarantee program assumes \$200 billion in contingent liabilities to underwrite the first-time homebuyer mortgage market.

- 2. The default rate on these loans is 5 percent.
- 3. The guarantee on these loans covers 50 percent of principal.

Under these three assumptions, it follows that the accruals to the government would amount to \$5 billion/year (i.e. 200 billion x 0.05 x .50). This figure would of course represent a significant commitment by the government. Still, with the federal budget now at 2.8 trillion, this loan guarantee program would amount to less than 0.2 percent of total federal spending. This, again, is while making implausibly large assumptions about the scope of the program and about the default rate on mortgages.

The next step in developing such a program would be to establish an appropriate subsidized interest rate on these loans. The starting point is the long-term government bond rate, since these operate with no default risk, though, like long-term mortgages, they do incorporate inflation risk. The default risk on a subsidized mortgage would then depend on 1) the credit profile of the individual borrower; and 2) the extent of the loan guarantee. Based on this, the rate on concessionary loans should be set as an increment above the government bond rate. How large an increment above the government bond rate should then depend on the borrower's profile and on the extent of the government guarantee on loans.

To make this clearer, we can stipulate that a government bond faces zero default risk. Thus, the interest rate on a private loan with a 100 percent guarantee should be set at exactly the government bond rate. By contrast, the appropriate rate on a loan with no guarantee is, by definition, the market interest rate on the loan. As such, the government bond rate and the market interest rate define the range within with concessionary rates should be set.

The appropriate concessionary rate can therefore be derived simply as follows:

 $I^{lg} = i^m - LC$ , where

 $LC = C(i^m - i^b),$ 

<sup>&</sup>lt;sup>19</sup> Data in this paragraph are from the Federal Reserve Board *Flow of Funds Accounts* and T2 Partners LLC, "Why We Are Still in the Early Innings of the Bursting of the Housing and Credit Bubbles," March 16, 2008, <u>www.valueinvestingcongress.com</u>.

and  $I^{lg}$  is the rate on loan guarantees,  $i^m$  is the market interest rate for a loan of a given risk class and maturity, C is the percentage of a loan that the government is guaranteeing, and  $i^b$  is the government bond rate for a given maturity.

To illustrate this calculation with an example, consider a case, based on actual market conditions in January 2008. At that time, the 30-year mortgage market rate was 5.76 percent and the 10-year Treasury Bond rate was 3.74, a spread of 2.02 percentage points. Under the arrangement above, the subsidized rate on mortgages would fall by 1 percentage point, to 4.76. If one would want the subsidized rate to fall more, then we would increase the extent of the loan subsidy. With a 75 percent guarantee, the subsidized mortgage rate would be 4.25 percent.

Under such a system of loan guarantees and subsidized interest rates, private lenders would still be bearing significant risks and would therefore have strong incentives to carefully evaluate loan applications. Moreover, such a system still operates with strong market incentives: private lenders would still be bearing significant risks and would therefore have strong incentives to carefully evaluate loan applications.

Obviously, this is a very limited exploration on ways to establish a large-scale system of loan guarantees. To make such a proposal workable would entail considerable development in terms of monitoring and creating disincentives for fraud. It would also entail much more detailed work in appropriately defining the market segment that would be eligible for subsidies and the appropriate level of subsidy.

The simple point I am trying to underscore with this exercise is about the types of interventions that are needed to exogenously control interest rates. Far greater degrees of interest rate exogeneity can be attained relative to current conditions. But this cannot be accomplished if we insist that, to achieve interest rate exogeneity, it is sufficient to rely only on the Federal Reserve's ability to set the Federal Funds Rate.

#### 4. Conclusion

The contributions of Post Keynesian economists on the theory of money supply endogeneity—including the important initial work of Kaldor, Minsky, Davidson, Moore, and Rousseaus—have been considerable. To begin with, as monetarism and allied approaches rose to professional hegemony in the early 1970s, the Post Keynesian theorists presented the first sustained challenges to this view.

Orthodox economists have now largely abandoned the main tenets of the quantity theory, at least in terms of policy practice, if not theoretical foundations. At present, inflation targeting remains the dominant policy framework, though now without a coherent theory comparable to the quantity theory to guide policy practice.

Meanwhile, Post Keynesians have made significant strides in advancing positive theoretical ideas and policy approaches. Such analytic efforts—to the extent they are conducted rigorously—inevitably uncover weak features of the approach. If not corrected, these weaknesses in turn lead to a stagnant research agenda and inadequate policy prescriptions, just as was the case with the quantity theory.

The debate among Post Keynesians on the nature of money supply endogeneity is now roughly two decades long. From this vantage point, it appears that many of the main topics for debate have not been resolved, and are not likely to become resolved as long as the debate proceeds as it has to date. Part of the reason for this is that the questions that tend to be asked are too broad and therefore difficult to pin down.

I have tried in this paper to concentrate attention on one specific question—the degree to which market interest rates are determined exogenously. Horizontalists have held strongly to the idea that "the interest rate" is determined exogenously by central banks. Building from my reading of the structuralist approach, I have argued by contrast that market forces are a major force—and are in most cases the major determinant—of market interest rates, especially at the long end of the markets. I have also held that there are clear reasons for this endogeneity—in particular, the ongoing systemic instability of financial markets in capitalist economies, which lead market participants to made wide swings in their risk assessments over time.

The problem of unstable financial markets arises from the fact that the inherent instability of markets becomes more severe when markets are permitted to operate under weak regulatory regimes. The movement toward financial market deregulation since the 1970s has therefore meant a movement toward increased interest rate endogeneity. It follows that effective regulatory policies to stabilize markets and control interest rates directly will increase the degree of interest rate exogeneity.

The importance of this question couldn't be more clear in light of the ongoing financial crisis. Projecting forward a positive research agenda, I would hope that a growing large number of researchers will take up the challenge to better understand the possibilities for increasing the degree of interest rate exogeneity, in the U.S. economy and elsewhere.

#### References

Crotty, James (1994) "Are Keynesian Uncertainty and Macrotheory Compatible? Conventional Decision Making, Institutional Structures, and Conditional Stability in Keynesian Macromodels," in Dymski, Gary and Pollin, Robert, <u>New Perspectives in Monetary Macroeconomics: Explorations</u> in the Tradition of Hyman P. Minsky, Ann Arbor, MI: University of Michigan Press, pp. 105-142.

Deleplace, Ghislain and Edward Nell eds. (1996) Money in Motion, London: Macmillan.

Davidson, Paul (1972) Money and the Real World, New York: John Wiley and Sons.

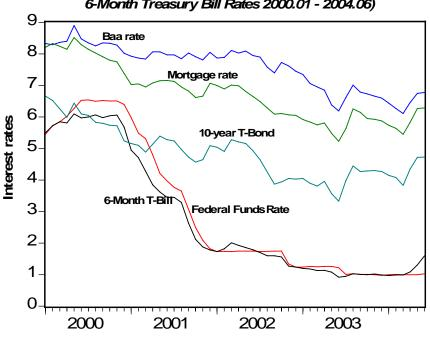
- D'Arista, Jane and Schlesinger (1993) "The Parallel Banking System," in Dymski, Gary, Epstein, Gerald, and Pollin, Robert (1993) *Transforming the U.S. Financial System: Equity and Efficiency for the* 21<sup>st</sup> Century, Armonk, NY: M.E. Sharpe, pp. 157-99.
- Dymski, Gary, Epstein, Gerald, and Pollin, Robert (1993) *Transforming the U.S. Financial System: Equity* and Efficiency for the 21<sup>st</sup> Century, Armonk, NY: M.E. Sharpe.
- Dymski, Gary and Robert Pollin (1994) New Perspectives in Monetary Macroeconomics: Explorations in the Tradition of Hyman P. Minsky, Ann Arbor, MI: University of Michigan Press.
- Epstein, Gerald (2007) "Central Banks as Agents of Economic Development," in Ha-Joon Chang ed. *Institutional Change and Economic Development*, New York: United Nations University Press, pp. 95-114.
- Fazzari, Steven and Dimitri B. Papadimitriou (1992) Financial Conditions and Macroeconomic Performance: Essays in Honor of Hyman P. Minsky, Armonk, NY: M.E. Sharpe.
- Edgar L. Feige (2005) "<u>The Automated Payment Transaction (Apt) Tax: A Proposal to the President's</u> <u>Advisory Panel on Federal Tax Reform</u>," Manuscript at: http://129.3.20.41/eps/pe/papers/0506/0506011.pdf
- Felix, David (1998) Asia and the Crisis of Financial Globalization," in Baker, Dean, Epstein, Gerald, and Pollin, Robert, eds., *Globalization and Progressive Economic Policy*, Cambridge, UK: Cambridge University Press, pp. 163-191.
- Felix, David (2001) "Why International Capital Mobility Should be Curbed, and How it Could Be Done," paper prepared for the International Confederation of Free Trade Unions (ICFTU), Brussels, Belgium.
- Friedman, Milton (1968) "Money: Quantity Theory," in International Encyclopedia of the Social Sciences, pp. 432-47.
- Grabel, Ilene (1997) "Savings, Investment, and Functional Efficiency: A Comparative Examination of National Financial Complexes," in Pollin, Robert, ed., *The Macroeconomics of Saving, Finance,* and Investment, Ann Arbor: University of Michigan Press, pp. 251-98.
- Glyn, Andrew (2006) *Capitalism Unleashed: Finance, Globalization and Welfare*, New York: Oxford University Press.
- Harvey, David (2005) A Brief History of Neoliberalism, New York: Oxford University Press.

- Kaldor, Nicholas (1958) "Monetary Policy, Economic Stability and Growth," memorandum submitted to the Committee of the Working of the Monetary System (Radcliffe Committee), June 23, Reprinted in *Collected Economic Papers*, *Volume 3, Essays on Economic Policy 1*, London: Duckworth, 1964.
- Kaldor, Nicholas (1970) "The New Monetarism," Lloyds Bank Review, July, 1-17.
- Kaldor, Nicholas (1982) The Scourge of Monetarism, Oxford: Oxford University Press.
- Keynes, John Maynard (1936) <u>The General Theory of Employment, Interest, and Money</u>, New York: Harcourt Brace & World.
- Lavoie, Marc (2005) "Monetary Base Endogeneity and the New Procedures of the Asset-Based Canadian and American Monetary Systems," *Journal of Post Keynesian Economics*, Summer, pp. 690-707.
- Lindgren, Carl-Johan, Garcia, Gilliam, and Saal, Matthew (1996) *Bank Soundness and Macroeconomic Policy*, Washington, D.C.: International Monetary Fund.
- Minsky, Hyman (1957) "Central Banking and Money Market Changes," *Quarterly Journal of Economics*, pp. 171-87.
- Minsky, Hyman (1986) *Stabilizing an Unstable Economy*, New Haven, CT: Yale University Press.
- Minsky, Hyman (1991) "The Endogeneity of Money," in E. Nell and W. Semmler eds. Nicholas Kaldor and Mainstream Economics: Confrontation or Convergence? New York: St. Martins Press.
- Moore, Basil (1988) Horizonalists and Verticalists: The Macroeconomics of Credit Money, New York: Cambridge University Press.
- Moore, Basil (2001) "Some Reflections on Endogenous Money," in Rochon and Vernengo eds. *Credit, Interest Rates, and the Open Economy: Essays on Horizontalism*, Northampton, MA: Edward Elgar, pp. 11–30.
- Orr, Adrian, Malcolm Edey, and Ketil Hviding 1995, "Real Long-term Interest Rates: The Evidence from Pooled Time-Series," <u>OECD Economic Studies</u>, No. 25.
- Panic, Mica (1995) "The Bretton Woods System: Concept and Practice," in Michie, Jonathan and Grieve Smith, John eds., *Managing the Global Economy*, Oxford: Oxford University Press, pp. 37-54.
- Pollin, Robert (1991) "Two Theories of Endogenous Money: Some Empirical Evidence," Journal of Post Keynesian Economics, Spring, 366-95.
- Pollin, Robert (1993) "Public Credit Allocation through the Federal Reserve: Why it's Necessary; How it Should Be Done," in R. Pollin, G. Dymski and G. Epstein, eds., <u>Transforming the U.S. Financial System: Equity and Efficiency for the 21st</u> <u>Century</u>, M.E. Sharpe Publishers, pp. 321-354.
- Robert Pollin (1995) "Financial Structures and Egalitarian Economic Policy," International Papers in Political Economy, 2(3) December; published simultaneously in New Left Review, 214, November/December 1995, 26-61.

- Pollin, Robert (1997) "Financial Intermediation and the Variability of the Saving Constraint," in Pollin, Robert, ed., *The Macroeconomics of Saving, Finance, and Investment*, Ann Arbor: University of Michigan Press, pp. 309-366.
- Pollin, Robert (2008) "Microfinance, Macrofinance and Egalitarian Development," in Philip Arestis and John Eatwell eds. *Issues in Finance and Industry: Essays in Honor of Ajit Singh*, London: Palgrave Macmillan, Chapter 4.
- Pollin, Robert, Baker, Dean and Schaberg, Marc, (2003) "Securities Transaction Taxes for U.S. Financial Markets," <u>Eastern Economic Journal</u>, Fall, 527-59.
- Pollin, Robert, Gerald Epstein, James Heintz, and Leonce Ndikumana (2007) *An Employment-Targeted Economic Program for South Africa*, Northampton, MA: Edward Elgar Publishers.
- Pollin, Robert, Mwangi wa Githinji and Janes Heintz (2008) An Employment-Targeted Economic for Kenya, Northampton, MA: Edward Elgar Publishers.
- Pollin, Robert (1996) "Money Supply Endogeneity: What are the Questions and Why Do they Matter?" in G. Deleplace and E. Nell eds. *Money in Motion: The Post Keynesian and Circulation Approaches*, pp. 490-515.
- Rochon, Louis-Phillippe and Matias Vernengo (2001) "Introduction," to Rochon and Vernengo eds. *Credit, Interest Rates, and the Open Economy: Essays on Horizontalism*, Northampton, MA: Edward Elgar, pp. 1-10.
- Rousseas, Stephen (1960) "Velocity Changes and the Effectiveness of Monetary Policy, 1951-57," *Review of Economics and Statistics*, February, pp. 27–36.
- Rousseas, Stephen (1986) Post Keynesian Monetary Economics, Armonk, NY: M.E. Sharpe.
- Schaberg, Marc (2000) Globalizsation and the Erosion of National Financial Systems: Is Declining Autonomy Inevitable? Northampton, MA: Edward Elgar Publishers.
- Shiller, Robert J. (2000) Irrational Exuberance, Princeton, NJ: Princeton University Press.
- Shleifer, Andrei (2000) Inefficient Markets: An Introduction to Behavioral Finance, New York: Oxford University Press.
- Weintraub, Sidney (1978) *Keynes, Keynesians, and Monetarists*, Philadelphia: University of Pennsylvania Press.
- Weintraub, Sidney and Paul Davidson (1973) "Money as Cause and Effect," *Economic Journal*, December, Reprinted in Weintraub (1978).
- Wray, Randall (2006) "When are Interest Rates Exogenous?" in Mark Setterfield ed. Complexity, Endogenous Money, and Macroeconomic Theory: Essays in Honor of Basil J. Moore, Northampton, MA: Edward Elgar, pp. 271-89.

Zysman, John (1983) Governments, Markets and Growth, Ithaca, NY: Cornell University Press.

#### Figure 1. Monetary Policy and Market Interest Rates



(Federal Funds, Baa Bond, 30-year Mortgages, 10-year Treasury Bond, 6-Month Treasury Bill Rates 2000.01 - 2004.06)

Source: Economagic.com Economic Time Series Page

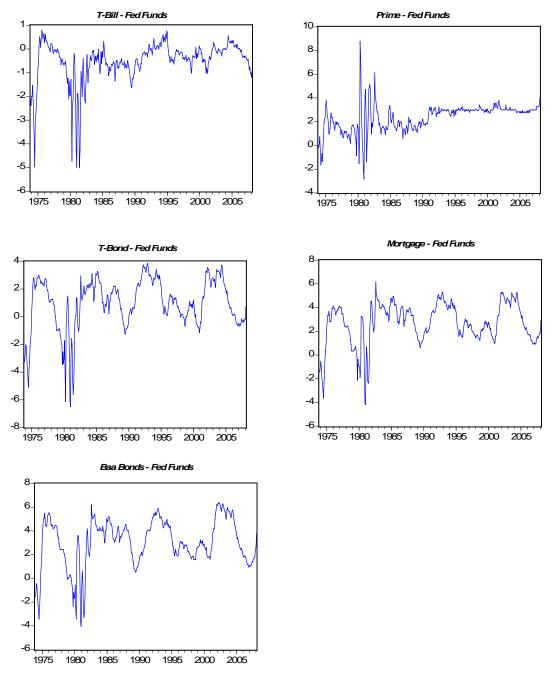
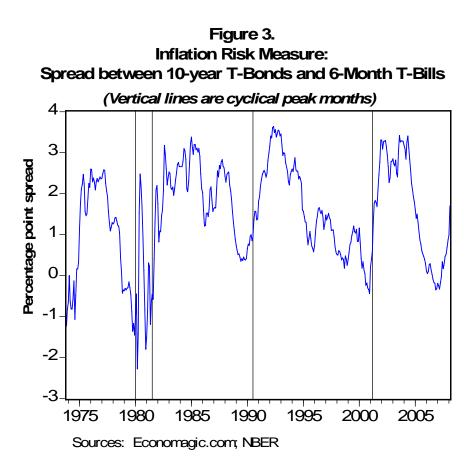
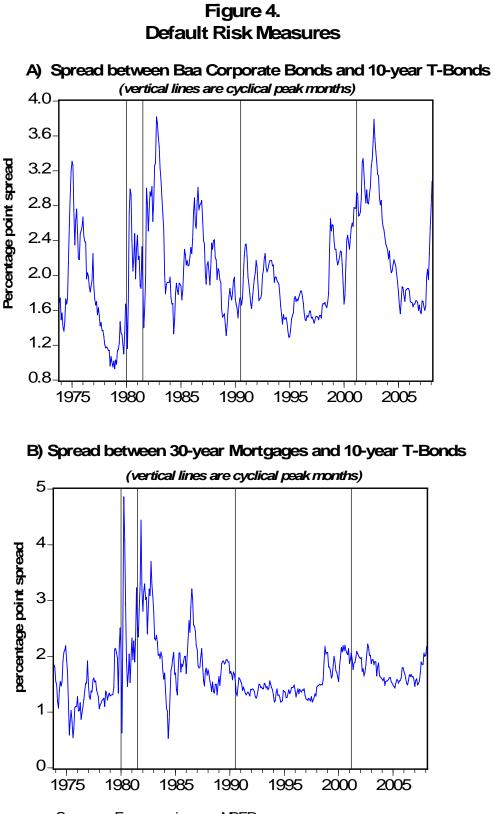


Figure 2 U.S. Interest Rate Spreads: Various Short- and Long-Term Rates minus Federal Funds Rate (monthlydata 1973.11-2008.02)

Source: Economagic.com Economic Time Series Page





Sources: Economagic.com, NBER

# Table 1. U.S. Interest Rate Spreads:Various Short- and Long-Term Rates minus Federal Funds Rate<br/>(monthly data 1973.11 – 2008.02)

	Mean of Spread (percentage points)	Standard Deviation (percentage points)
T-Bill – Fed Funds	- 0.51	0.84
Prime – Fed Funds	2.33	1.16
<b>T-Bond – Fed Funds</b>	0.98	1.84
Mortgages – Fed Funds	2.69	1.74
Baa Bonds – Fed Funds	3.03	2.02

Source: Economagic.com

#### Table 2. Granger-causality Tests between the Federal Funds Rate and Market Rates

#### Full period is 1973.11 – 2008.02 (5 full NBER Business Cycles; 413 observations)

	Five Fu	ll Cycles	First and Most Recent Cycles				
	1973.11	- 2008.02	1973.11 -	1981.06	2001.03 - 2008.02		
	Federal Market rates		Federal	Federal Market		Market	
	Funds rate	"cause"	Funds rate	rates	Funds	rates	
	"causes"	Federal	"causes"	"cause"	rate	"cause"	
	market rates	Funds rate	market	Federal	"causes"	Federal	
			rates	Funds	market	Funds	
				rate	rates	rate	
Short-term							
rates							
6-month T-Bill	2.3 <sup>a</sup>	$10.1^{a}$	$1.6^{d}$	4.4 <sup>a</sup>	1.6 <sup>d</sup>	5.9 <sup>a</sup>	
Bank prime	110.5 <sup>a</sup>	5.3 <sup>a</sup>	$28.2^{a}$	$4.2^{a}$	$65.8^{a}$	0.1 <sup>d</sup>	
-							
Long-term							

5.8<sup>a</sup>

4.3<sup>a</sup>

3.6<sup>a</sup>

 $1.7^{c}$ 

7.4<sup>a</sup>

3.2<sup>a</sup>

5.6<sup>a</sup>

8.8<sup>a</sup>

 $6.0^{a}$ 

3.1<sup>a</sup>

5.0<sup>a</sup>

2.1<sup>b</sup>

 $1.7^{c}$ 

0.9<sup>d</sup>

0.7<sup>d</sup>

 $0.6^{d}$ 

 $0.6^{d}$ 

0.3<sup>d</sup>

#### **Data are F-Statistics**

**P-value ranges:** 

Baa corporate

a) < 1%; b) 1.1 - 5%;c) 5.1 – 10%;

d) > 10%

rates 10-year T-

Bond

30-year

bond

mortgage

Source: Economagic.com

#### TABLE 3. THE GROWTH OF FINANCIAL MARKET TRANSACTIONS

	1975 – 79	1980- 84	1985 - 89	1990 - 94	1995 - 99	2000 - 2002
United States	5.9	13.0	73.5	108.7	183.8	256.7
Japan	3.2	13.9	129.0	82.2	80.6	104.3
Germany	6.9	12.9	51.7	102.5	257.3	474.0
France		9.2	34.0	125.5	289.6	419.4
Italy	0.9	1.4	9.4	114.6	518.7	801.6 <sup>a</sup>
Canada	4.5	10.4	44.1	123.7	269.5	265.8

#### 3A) Cross-Border Transactions in Bonds and Equities as Percentage of GDP

Source: Aerdt Houblen, Jan Kakes, and Garry Schinaski, "Toward a Framework for Safeguarding Financial Stability," IMF Working Paper 04/101, Table A3. <sup>a</sup>Figures for Italy are for 2000 – 2001 only.

#### 3B) Daily Foreign Exchange Markets Turnover as Percent of Total Central Bank Reserves

1977	1980	1983	1986	1989	1992	1995	1998	2001	2004
6.9	21.3	35.0	58.8	82.3	88.4	85.6	90.7	58.7	62.2

Sources: Felix (1998) for 1977 – 86. For other years: Daily Foreign Exchange Markets Turnover data from BIS Triennial Central Bank Survey of Foreign Exchange and Derivatives Market Activity in April 2004, Table 1, P9. Total central bank reserves from IMF, IFS CD-ROM2004.

Note: Figures for years other than 2004 are end of year. Figure for 2004 is beginning of year.

.

	10-year	Baa	BAA
Years	Treasury	Corporate	Corporate
	Bond Rate –	Bond Rate –	Bond Rate –
	⊿GDP	⊿GDP	Treasury
	Deflator	Deflator	<b>Bond Rate</b>
1955-59	1.1%	2.0%	+0.9%
1960-64	2.7	3.7	+1.0
1965-69	1.9	2.9	+1.0
1970-74	1.0	2.9	+1.9
1975-79	0.8	2.5	+1.7
1980-84	5.9	8.3	+2.4
1985-89	5.7	7.9	+2.2
1990-94	4.4	6.3	+1.9
1995-99	4.3	6.2	+1.9
2000-04	2.7	5.4	+2.7

#### Table 4. Real Long-Term Interest Rate in the United States

Sources: Economagic.com and Bureau of Economic Analysis